



Circular/23-24/EXAM-IV/TMSGRN/97B

29th January 2024

Dear Parent

Greetings from The Millennium School, Greater Noida (West)!

This is to inform you that **Ei CARES - 2** will start from **Monday, 19th February 2024.** Kindly go through all the instructions carefully:

- This assessment is of **50 marks with 50 multiple choice** questions to be answered in **English**, **Hindi**, **Math**, **EVS** in **1.5 hours**
- This assessment is of **25 marks with 25 multiple choice** questions to be answered in **Computer** in **45 minutes**
- Each student will get 1 OMR sheet and 1 question paper booklet
- Read the **instructions** given in the question paper booklet carefully
- Only **HB Pencil** to be used to fill the **OMR sheet**
- Carry at least 2 Pencils, 1 sharpener and 1 eraser
- Enter the required details in the OMR sheet (sample attached)
- **Roll No.** will be provided by the class teacher
- Ensure that all the spellings are correct and marked properly in the OMR sheet
- Each question has 4 options (A, B, C, D)
- Rough work can be done in the extra space provided in the question paper
- Fill only 1 oval as answer per question. Do not fill more than one
- Fill the ovals completely. Do not fill outside the oval
- Attempt all questions as there is no negative marking
- Manage your time wisely
- Do not scribble/write anything on the blank spaces in the OMR sheet

Thank you for your continued support in providing the best educational opportunities for your child.

Best regards,

Dr. Himani Tyagi

Alimani Tyagi

Principal

Other Important Information:

1. Timings during the days of assessment

08:35 am – 08:45 am	Settling of students in their respective rooms
08:45 am – 08:50 am	Distribution of OMR sheets/Question paper
08:50 am – 09:00 am	Filling of details in OMR sheet
09:00 am – 10:30 am	Exam time
10:30 am – 11:00 am	Break
11:00 am – 12:00 pm	Revision of next exam
12:15 pm	Dispersal (Except for 01.03.2024 & 04.03.2024)

- 2. Attendance is **mandatory**.
- 3. Non exam days will be preparatory holidays.
- 4. In case of a medical reason, medical certificate along with the prescription must be emailed at contact@themillenniumschoolgrnoida.com at least a day before.
- 5. Students who are absent without approval will be marked absent.
- 6. Students are required to bring their own writing and mathematical instruments. Borrowing, lending or exchange of any materials will not be allowed during the test.
- 7. Students must be seated at their assigned desks by 08:35 am.
- 8. Buses will ply accordingly.
- 9. Parents of supervision students to pick and drop their ward as per the timings shared.

Imp: On 01.03.2024 (Friday) and 04.03.2024(Monday), students will have full day (i.e. till 02:45 pm). Buses will ply accordingly.

DATESHEET FOR EI CARES – 2

<u>SESSION: 2023 – 24</u> <u>GRADE - IV</u>

DATE	DAY	SUBJECT	
19.02.2024	MONDAY	HINDI	
21.02.2024	WEDNESDAY	FRENCH/ SANSKRIT	
26.02.2024	MONDAY	COMPUTER	
28.02.2024	WEDNESDAY	MATH	
01.03.2024*	FRIDAY	ENGLISH	
04.03.2024*	MONDAY	EVS	

CLASS	SUBJECT	SYLLABUS		
	ENGLISH	1. Homophones		
		2. Synonyms		
		3. Antonyms with Prefixes or Suffixes		
		4. Prepositions of Time		
		5. Prepositions of Place / Position		
		6. Prepositions of Direction / Movement		
		7. Countable and Uncountable Nouns		
		8. Common Nouns		
		9. Proper Nouns		
		10. Degrees of Comparison of Adjectives		
		11. Comma, Capitalization, Full Stop, Question and Exclamation		
		Marks		
		12. Subject - Verb Agreement / Concord		
		13. Simple Present		
		14. Present Continuous		
		15. Simple Past 16. Past Continuous		
		17. Simple Future		
		18. Future Continuous		
		19. Question Tags		
		20. Sentence Types - Declarative, Imperative, Interrogative,		
		Exclamatory		
	HINDI	पाठ - ९ गरम अंगूर		
		पाठ 10 - कदंब का पेड		
		पाठ- ११ कोयल का सितार		
		सभी पाठ के पीछे का समस्त व्याकरण, चित्र वर्णन,पत्र वर्णन और निबंध वर्णन		
	MATH	Chapter 12 : Mathematical Expression		
	14111111	Chapter 13 : Metric Units(km,m,cm,mm,kg,g,n	no 1 ml)	
		Chapter 16 : Circle	/	
		Chapter 18: Perimeter and Area		
		Chapter 19: Data Handling		
	EVS	Science		
	LVO	Chapter 5: Sound		
		Chapter 7: The Respiratory System		
		Chapter The Respiratory bystem		

	Chapter 8: Adaptations in Plants and Animals		
	Chapter 9: Life Cycle of Plants and Animals		
	SST		
	Chapter 10: Weather		
COMPUTER	Chapter 7: Logical Skills with RoboMind		
	Chapter 8: Coding Fundamentals with Scratch		
	Chapter 9: Introduction to Internet		
FRENCH	Lesson 6- La famille d'Eric		
	Lesson 7- Vous aimez les fruits et les légumes		
	Lesson 8- Didou aime les couleurs		
	Lesson 9- Aujourd'hui c'est dimanche		
	Lesson 10- L'anniversaire d'Eric		
	Grammar- Les couleurs, les jours de la semaine, les mois de l'année,		
	les fruits, les légumes, ER ending verb, être verb, avoir verb, écrivez		
	les mots français,		
	La famille, les articles définis, les nombres(21-50)		
SANSKRIT	पाठ ७ - धातु परिचय		
	पाठ 8 - सर्वनाम परिचय		
	पाठ ९ - अव्यय परिचय		
	पाठ 10 - पशु पक्षियों के नाम		
	पाठ 11 - फलों के नाम		
	पाठ 12 - शरीर के अङ्ग		
	पाठ १३ - विद्यालय :		

STEP TO BE FOLLOWED WHILE DOING CARES ASSESSMENT ON OMR MODE

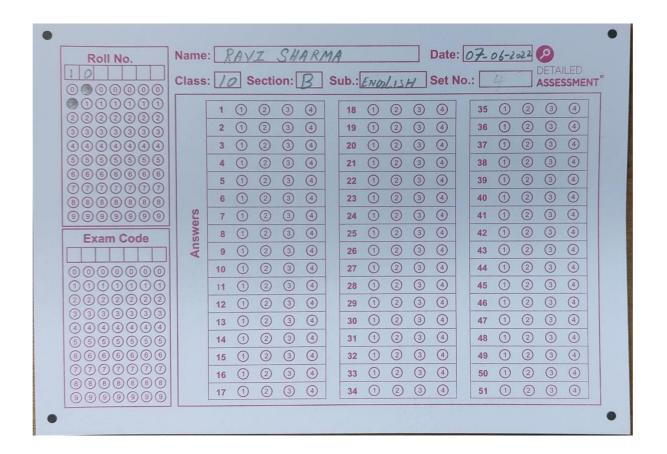
- 1. a) **Roll No.**: Students should correctly put the ROLL No of the box as provided by the Class Teacher. For E.g. As given in the image belowas Roll No. 10
- b) Marking of the Roll No. is compulsory as shown in the image below




Example:- For Roll No. 10 it is been Highlighted in '1' in the first box and for '0' it is been marked on the second box. Name: Date: Roll No. Class: Section: Sub.: Set No.: ASSESSMENT"

Exam Code

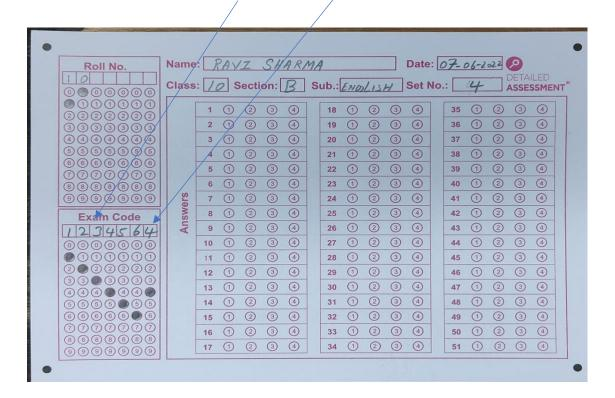
2. <u>Self-Details</u>: - Compulsory Field should be entered **for Eg. Name, Date of Examination, Class, Section Subject** etc. as Shown in below image.



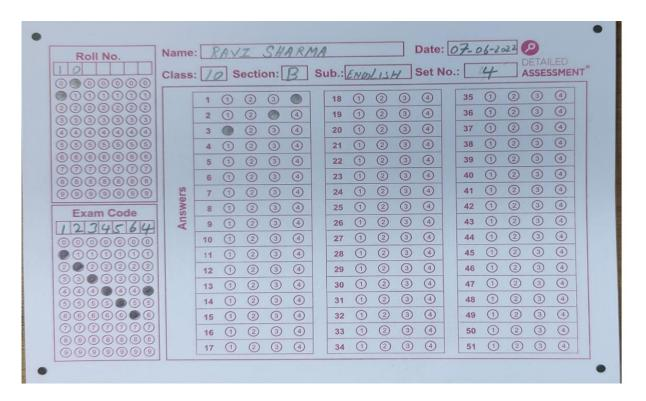
3) <u>Set No.</u>:- Set No. will be provided on the Question paper which need to be put by the student on the Set No. Box. as shown in the image below. There are 4 sets of Question paper which ever set the student will receive has to put the same set no. in the Set No. Box. For e.g. in the set no. box it is written as set 4 means the child has received set 4 question paper.



<u>4.</u> Exam code :- Exam code will be shared by the teachers or the DA coordinator same day of the test It will consist of 6 digit code and the seven digit will be the set no. for eg. The Testcode mention below is 123456 and the Set no is 4 as given below.



<u>5.</u> Marking the answers: For answering any particular question just darken thecircle in front of s.no written in answers space. For Example: in below OMR sheet: Q.no 1 is answered as 4, Q.no 2 is answered as 3 and Q.no 3 is answered as 1.



& All the best &